

Advanced Flexible Mounter

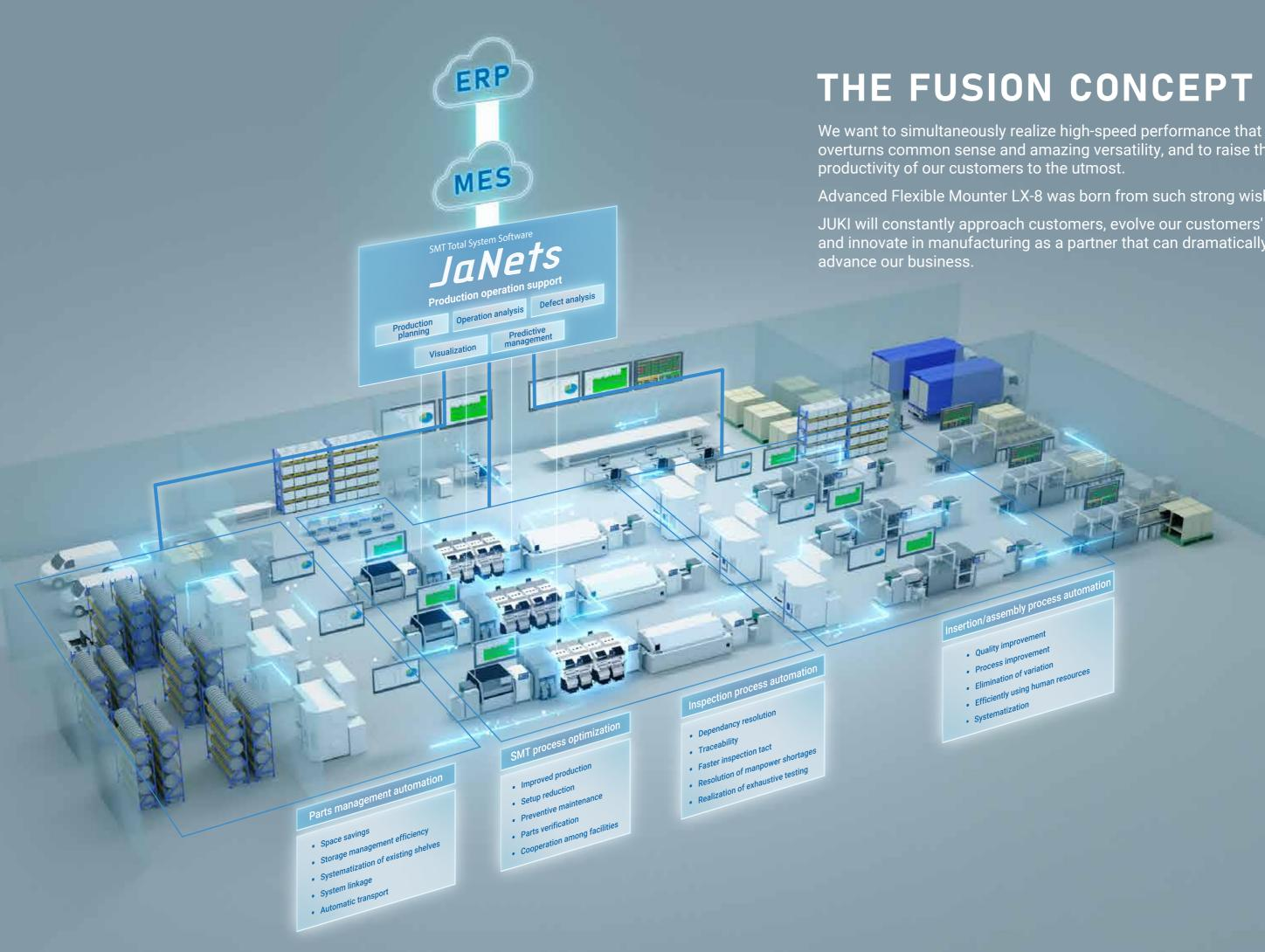
Advanced Flexible Mounter

High Productivity High Flexibility High Quality









overturns common sense and amazing versatility, and to raise the

Advanced Flexible Mounter LX-8 was born from such strong wishes.

JUKI will constantly approach customers, evolve our customers' factories, and innovate in manufacturing as a partner that can dramatically



Achieves high-efficiency production through high area productivity and ultra-high speed equipment of the highest level in its class

It boasts the highest 105,000CPH in its class*, and is equipped with ultra-high speed, space-saving features, while boasting high area productivity and achieving highly efficient production.

The Planet P20S head supports mounting of 0201 very small parts.

In addition, even large components and other highly versatile design heads can be equipped with ultra-high speed 94,000CPH that are among the highest in their class.

Planet P20S head/Takumi head, selectable for each characteristic

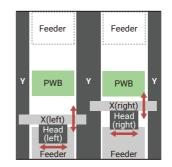
P20S head

Planet P20S head has a planet-head construction that sucks continuously with 20 nozzles. Even a very small part of 0201 achieves stable suction reliability. In addition, the head height is variable (0.5 mm /2 mm/3 mm) according to the component to achieve high-speed mounting in order to mount the component at the highest speed.



Front operation possible

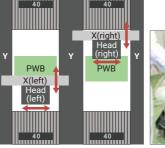
LX-8 allows front-side banks to operate without loss of productivity.



Feeder-mounted number-class No.1

The number of feeder slots is 160 or more, the highest in the class.* Since it is possible to set the next feeder for production in the feeder bank beforehand, the setup change time can be drastically shortened, and production preparation can be simplified and made more efficient.

*Contact us for details.





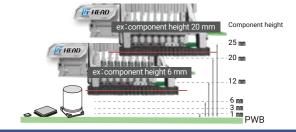
*For P20S head × 2



Takumi head

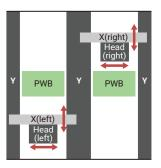
Takumi head, which realizes high-precision recognition by laser, has a variable centering unit according to the height of mounted parts. High-speed mounting is realized at the optimum height from very small parts to large parts.

[Variable height of the laser sensor in accordance with the component height]



Independent head configuration with minimized tact loss

The complete independent head configuration and buffer station installation also reduces the latency-dependent tact loss.




New User Interface pursuing ease of use

A smartphone-like operating feel that can be operated with intuition, color-conscious for all users and easy-to-view screens in dark themes, and high-priority functions have been placed on the top screen. This is a new type of operation panel that pursues ease of use.





*Please contact us for P20S



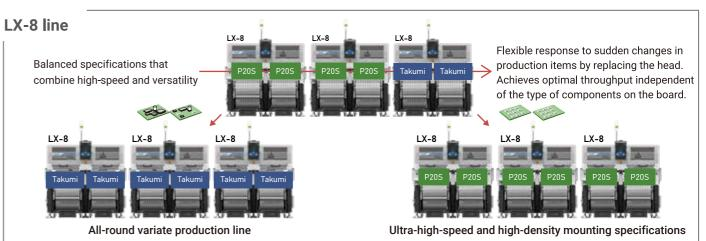
High Flexibility

Easy head replacement

The head of LX-8 can be easily replaced in a short time. By simply placing the heads optimally without changing the line layout, the machine can flexibly respond to variable and variable-quantity production.

Flexible head configuration

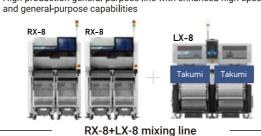
Head can be replaced by the user. It can flexibly respond to changes in production boards.




Line-up with the current JUKI mounter

By adding LX-8 to existing JUKI mounters, flexible line construction can be realized, including high-speed lines, high-speed general-purpose lines, and ultra-general lines.

When LX-8 design head is mounted on the pre-existing RX-8 High-production general-purpose line with enhanced high-speed





Wide component range

Supports components from 0201 (metric) up to 65 mm square or 10 x 90 mm. In addition, component height up to 25 mm, so it is possible to mount a wide range of components.

Large parts are supplied in trays

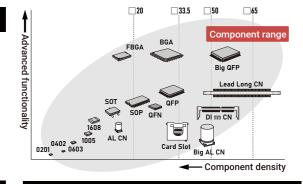
By using a tray server TR8 in which the main unit head sucks parts directly from the tray, it is possible to suck irregularly shaped parts such as connectors and heavy parts directly with the head.







When LX-8 planet P20S head is added to a pre-existing RS-1R Flexible and high-efficiency high-b1alance line that can be mounted on irregular shaped parts LX-8+RS-1R mixing line




Optimal for LED placement

With Planet P20S head, stable recognition can be achieved even with continuous-mounting, enabling high-quality mounting for producing LED indicator lamps.



*Please contact us for P20S



Low impact placement for flexible circuits

Low impact feature allows separately adjusting the down and up speed of the nozzle during placement. This minimizes the load on the part and on the board during placement. This is optimal for placing very small parts that require a lot of accuracy.



Operation rate improvement

High-performance CPU + Windows 10 has reduced the application startup time to about 1/4 compared to conventional machines.

P20S head

State-of-the-art centering and inspection vision system

With planet P20S head, it is possible to detect the reversal of the front and back sides, inspect the tip standing, and detect the presence or absence of components. Realizes high-quality mounting of extremely small parts.

New high accuracy image-recognition for inspection and centering

Coaxial lighting technology with a new structure enables clearer imaging and realizes high-precision onboard recognition.

Takumi head

Realizes high-speed, high-precision recognition with JUKI's proud laser-recognition technique

Various component shape can be recognized, such as SOP, QFP, BGA from 03015 minimal component to 50mm. Laser recognition realizes stable recognition and mounting without being affected by component variations such as electrode-shape and gloss.

Reduction of VCS image-recognition times

The adoption of an image-processing library HALCON has greatly reduced image-recognition times using VCS. It realizes high-speed recognition and mounting in not only chip components but also large components.

Component image-recognition technology

Component shape, lead and ball details are accurately captured using our VCS camera. Component problems such as missing ball detection or bent leads are also detected. We can deal with not only QFP and BGA, but also irregular components in individual pattern-recognition.

360 degree part recognition technology

Components that are supplied incorrectly can be corrected and accurately placed using 360 degree recognition technology.

Three color recognition lighting

The color of lighting can be changed to match the component requirements for stable, accurate centering.

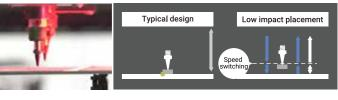
Wide component range

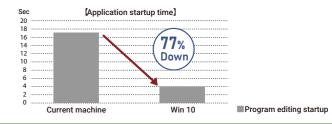
Hundreds of nozzles to choose from and flexible vision to support difficult parts. Simplified data creation make it easy to handle complex components.


Faster image recognition

Reduction of image-recognition times through collective recognition of four nozzles using 54mm viewing angles

High Quality








Front/back reversal detection

Tip standing inspection








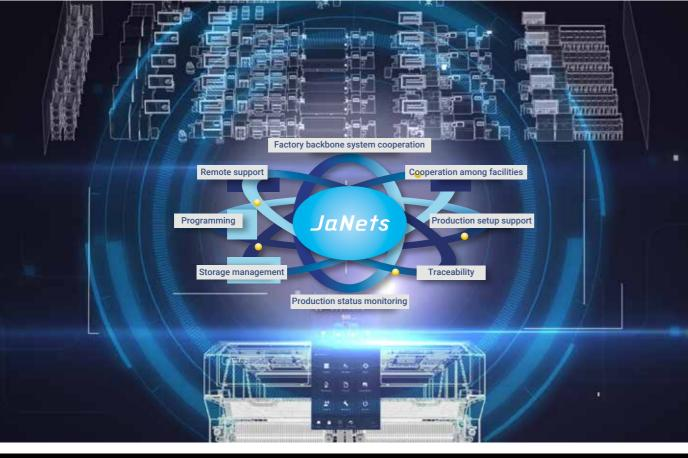




Glass Jig



*Please contact us for P20S

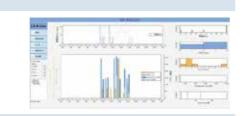


Integrates seamlessly with the production enviroment

SMT total system software JaNets and the system connected via JaNets help improve production efficiency across the entire plant by monitoring production status, storage-management, and remote-support. In addition, IFS-NX option enables high-quality production, such as traceability and component mis-mounting protection.

Trace Monitor

The production status of boards can be checked hourly, and the operation rate, error occurrence status, etc. can be visually confirmed.



Communicates and shares informaton with other equipment

Bad mark information of the circuit detected by the inspection machine or a machine upstream of the line can be propagated to the LX-8 in order to reduce the bad mark recognition timed and improve productivity.

Feed forward for printing misalignment*

The SPI results can be fed forward to the mounter and applied as a placement offset to reduce defects.

* Applicable models are RV series and LX-8

Component Management with Auto replenishment

Efficient production can be achieved through various linkages, including parts management processes, such as automatic shipping of parts from automatic warehouses at the time of setup, as well as automatic shipping with warnings of parts shortage during production.

[BEFORE] [AFTER] Tact time Productivity is improved 3 4 by reducing overall tact time 1 🜔 speed time Bad Mark Bad Mark Bad Mark Recognition time Recognition time Recognition time Barcode reading time 1st machine 2nd machine RV series 1st machine 2nd machine



Specifications

	Advanced Flexib	e Mounter LX-8			
	P20S*1×2	P20S*1×	<takumi< th=""><th>Takumi×Takumi</th></takumi<>	Takumi×Takumi	
Minimum	50×50 mm				
Single clamping	410×400 mm				
Double clamping* ¹	810×400 mm *2				
ht	3 mm	3 mm 25		mm	
Minimum	020)1		03015	
Maximum	□5 mm	□65 mm /10 mm ×90 mm /50 mm ×75 mm			
d (optimum)	105,000CPH	99,500CPH		94,000CPH	
асу	±40µm (25µm*³) (Cpk≧1)			±35µm (Cpk≧1)*⁴	
Таре	Max. 136	Max.	. 148	Max. 160	
Tray*⁵	_	Max. 30		Max. 60	
•	3-phase AC200V (standard) AC200V \sim AC415V (when optional transformer is selected)		transformer is selected)		
	2.49 kVA				
ssure	0.5±0.05MPa				
(standard)	50L /min (ANR)				
ions (W×D×H)*	1,600 mm ×1,924 mm ×1,440 mm				
ately)	2,400kg or less				
	Single clamping Double clamping* ¹ ht Minimum Maximum d (optimum) acy Tape Tray* ⁵ ssure (standard) ions (W×D×H)* ⁶	P20S*1×2 Minimum Single clamping Double clamping*1 nt 3 mm Minimum 020 Maximum □ 5 mm d (optimum) 105,000CPH acy ±40µm (25µm*3) (Cpk≥1 Tape Max. 136 Tray*5 ssure (standard) ions (W×D×H)*6 -	Minimum 50×50 Single clamping 410×40 Double clamping*1 810×40 nt 3 mm Minimum 0201 Maximum □5 mm d (optimum) 105,000CPH acy ±40µm (25µm*3) (Cpk≥1) Tape Max. 136 Tray*5 — 3-phase AC200V (standard) AC200V ~ AC4 ssure 0.5±0.1 (standard) 50L /mi ions (W×D×H)** 1,600 mm ×1,92	MinimumP20S*1×2P20S*1×TakumiMinimum $50\times50 \text{ mm}$ Single clamping $410\times400 \text{ mm}$ Double clamping*1 $810\times400 \text{ mm} *^2$ Minimum 0201 Maximum 0201 Maximum 05 mm 0 optimum) $105,000 \text{ CPH}$ acy $\pm40\mu m (25\mu m*3) (Cpk \ge 1)$ TapeMax. 136 1 Tray*5 $ 1 \text{ Sphase AC200V (starter) AC200V ~ AC415V (when optional)2 \text{ ssure}0.5\pm0.05MPa(standard)50L / \min (ANR)1 \text{ fo0 mm x1,924 mm x1,440 mm}$	

*2 Factory default *3 Image recognition, high-precision mode

*4 For laser recognition

*5 For TR8SR

*6 D dimension does not include the front operation monitor. H dimension does not include signal tower.

Options

	Advanced Flexible I		
Recognitions system	54 mm view camera		
Inspection function	Coplanarity sensor / Component Verification		
Conveyor	Support pin		
Electrical protection	CE compatible specification / Ground-fault in		
Software	JaNets / IFS-NX* / Flexline CAD		
Component handling and feeders	Electric tape feeder (RF)		
Others	Electric stick feeder (Type-N) / Matrix tray se		
	Dual tray server TR1RB / Tray Holder / Tape		
	Electric Trolley Power Station (PW02)* / RS-1		

* Please contact for detail

JUKI

MANUFACTURE SELLER JUKI CORPORATION INQUIRY JUKI AUTOMATION SYSTEMS CORPORATION 2-11-1, Tsurumaki, Tama-shi, Tokyo 206-8511, JAPAN

JUKI AUTOMATION SYSTEMS GMBH. JUKI AUTOMATION SYSTEMS INC. TOKYO JUKI INTERNATIONAL TRADING (SHANGHAI) CO., LTD. JUKI INDIA PVT. LTD. JUKI SMT ASIA CO., LTD. www.jukichina.com www.juki-smt.com www.jukiamericas.com

*Please refer to the product specifications for details. Specifications and appearance may be changed without notice.

Mounter LX-8 System(CVS)* nterrupter erver TR8SR / Matrix tray changer TR6DNV / reel mounting base(for RF) / Splicing jig / -1R • RS-1 nozzles(with RFID tags) / Big foot / FCS calibration jig



www.juki.co.jp

www.smtjukiindia.com